## Sani Jon® Manufactured by Porta John®

You can View our Sanitation Product Line on the Following Web Sites:

<u>www.ComfortStations.com</u> - <u>www.ToiletSales.com</u>

<u>www.PortableSanitation.com</u> - <u>www.Toilets.com</u>

www.PortableToilets.com







**Exterior View** 



Model SJSDCS 520



(Patents Issued and Pending)

The versatility of the Heavy Duty Sani Jon® Model SJHD 450 Portable Toilet upholds our long-standing commitment to giving our customers a continuous new and vibrant product stream of proprietary products to improve sanitation quality and efficiency.

# Sani Jon® Chassis

The Sani Jon® is versatile, and not just another Plastic Lavatory Box.

## **Advantages**

Advantage One: Heavy Duty, Larger Size
Advantage Two: Double Aluminum Corners & Doorjamb
Advantage Three: Flip Top Lid For Complete Tank Access
Advantage Four: Cost Efficient Conversion to a Comfort Station
Advantage Five: Sani Jon® on Wheels - Model SJHD 450T
Advantage Six: Sani Jon® Dump Your Own Model SJHD 450DV

Please feel free to contact me (Earl Braxton 800-521-6310 {US}  $586-739-4611 \{Int'l\}$ ) with your questions.

### **Table of Contents**

Model SJHD 450 Drop Tank Toilet Pages 3 - 6

More About Comfort Stations Patented Fresh Water Flush Pages 7 - 9

**Model 450T – 520T** Trailer Mounted Page 10

Model SJHD 450D Dump Valve Page 11

Model SJHDRCF 490 Recirculating Flush Page 12

#### Literature on Other Products We Offer:

Comfort Stations: <a href="http://online.1stflip.com/dnlx/3249/">http://online.1stflip.com/dnlx/3249/</a>
Single Stall Showers: <a href="http://online.1stflip.com/dnlx/31vs/">http://online.1stflip.com/dnlx/31vs/</a> vh
Handicapped Toilets: <a href="http://online.1stflip.com/dnlx/324a/">http://online.1stflip.com/dnlx/324a/</a>
References: <a href="http://online.1stflip.com/dnlx/323u/#p=8">http://online.1stflip.com/dnlx/323u/#p=8</a>

## Advantage One Heavy Duty, Larger Size Sani Jon® Model SJHD 450





Roomy, Pleasing to the Eye
Perfect for Long Term Use
Patented Design

Double Aluminum Corners & Door Jam
44" x 48" x 89"

1.12m x 1.12m x 2.26m
218 lbs.

## Holding Tank Sizes Range from 68 Gallons (US) Model #SJHD 450 Different Models

Advantage One: Aluminum Door Frame in all Models







PRODUCT DURABILITY AND CONVERTIBILITY FOR THE LONG TERM Advantages of the Sani Jon®: Aluminum Frame – Double Aluminum

Corners Illustrated Throughout this Document.


## Sani Jon® SJHD 450

## Advantages

## **Advantage Two:** Double Aluminum Corners & Doorjamb



Aluminum
Corners for Long Life



Inside Aluminum Corner for Durability

## **Advantage Three: Flip Top Lid for Complete Tank Access**



#### **Complete Access to the 68 Gallon Holding Tank for:**

Cleaning and Disinfecting
Easy Removal of Trash
Easy Safety Inspection and Removal of Trash

### **Advantage Four:** Cost Efficient Conversion to a Comfort Station

### **Conversion to a Comfort Station**

Model SJSDCS 520 With New Low Profile Cistern



#### **Model SJSDCS 520**

Ceramic Bowl & Sink

#### **Water Source:**

Garden Hose Water Tank Hard Plumbing

#### **Waste Removal:**

Holding Tank Mains Septic Tank













The Porta John® Patented Comfort Station units are moveable, require no steps, no internal waste reservoir, no chemicals, a 40% chance of not needing to contract with a pumping service.



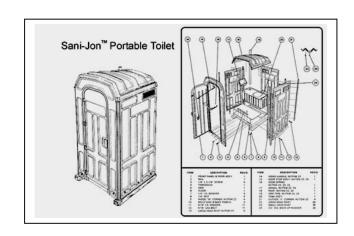
Dimensions: 18" (.46m) high x 84" (2.13m) long x 48" (1.22m) wide Capacity: 300 U.S. Gallons/ 1.200 Liters

## Model HT & WT 304 300-Gallon Waste or Water Tank



## Advantage Five: Sani Jon® on Wheels - Model SJHD 450T





Trailer Model SJHD 450DV can be fitted with a Dump Valve





Roomy, Pleasing to the Eye Perfect for Long Term Use Patented Design Aluminum Clad Edges 44" x 44" x 89" 1.12m x 1.12m x 2.26m 218 lbs.

Sani Jon® Trailer Mounted Holding Tank Capacity 68 Gallons (US) 272 Liters



Every Dump Valve
SJHD 450DV Comes
with all Supplies
Required to Operate
the Dumping System

## More About The Sani Jon® Comfort Stations

#### The Fixtures are Standard Ceramic Bathroom Fixtures

"No Marine or RV type fixtures"

#### **Model SJSDCS 520**

Ceramic Bowl & Sink

#### **Water Source:**

Garden Hose Water Tank Hard Plumbing

#### **Waste Removal:**

Holding Tank Mains Septic Tank





#### Sani Jon® Deluxe Comfort Station Model SJSDCS 520

No Waste or Chemicals Inside the Lavatory Stall - Fresh Water Flush
Roof is translucent for easy overhead lighting.













The Porta John® Patented Comfort Station units are moveable, require no steps, no internal waste reservoir, no chemicals, may be plumbed to a sewer or septic tank.

Garden hose can be the water source.



#### Model HT 304

Dimensions: 18" (.46) high x 84" (2.13m) long x 48" (1.22m) wide Capacity: 300 U.S. Gallons / 1,200 Liter

## 300-Gallon (1200 Liters) Waste Tank

## **Sani Jon® Premium Comfort Station**

#### **Model SJSPCS 600**

The Comfort Station Models in this literature can be used in any combination.



**Outside View** 

- Unit can be Plumbed to Sewer
- Optional Electricity
- Translucent Roof for Night Use
- Fresh Water Flush & Hand Wash
- Ceramic Sink & Toilet



Inside View



**Water and Sewer Connection** 



#### Model SJSPCS 600

#### **No RV Parts**

Ceramic Sink & Toilet - 9 Second Faucet Shut Off Dimensions: 44" x 44" 89"

## **Model SJSPCS 600E**

**With Optional Electricity** 







Model SJSPCS 600E

Right and Left Inside View of Model SJSPCS 600E



Front View

#### **Model SJSPCS 600E**

with Electricity

On & Off Switch 2 - 110v Receptacle Outlets

> Vent Fan Safety Light



Rear View

## 300-Gallon Waste Tank



#### Model HT 304

Dimensions: 18" (.46) high x 84" (2.13m) long x 48" (1.22m) wide Capacity: 300 U.S. Gallons / 1,200 Liter



# Dual Toilet Trailer Model 450DT Internal Sink and Dump Valves are Optional



#### Comfort Station Model SJHD 520

Can be attached to a municipal water source or used with a water tank and battery operated pressure pump. Waste and water tanks can be up to 300 gallons (1200 Liters) each.

Contact us for Specifications or a Quotation

#### Dual Toilet Trailer Model 450T Internal or External Sink

Dimensions: 14' x 5'8"

13" Wheels
3,500 LB Axle
2" Trailer Ball Receiver
Safety Chain
Trailer Frame is 3" x 2" Steel Tubing
2 Rear Folding Jacks -1 Front Wheeled Jack
Toilets Mounted on 2 - 4" x 8' x 1/4" Channel
Front & Rear Step Diamond Plate: 9" x 20"
Front Step Steel Tubing: 2" x 2"
Rear Step Steel Tubing: 2" x 5"

Front Railing Made from Steel Pipe



**Dual Toilet Trailer Model 450T External Sink** 



#### Advantage Six: Sani Jon® Dump Your Own Model SJHD 450DV



Sani Jon® with 3" Dump Valve



After dumping the holding tank, pour several gallons of water to wash tank bottom and exit pipe.

Recharge holding tank with several ounces of EMJ 2075 Deodorizer with 5 gallons of water. In cold climates always add a salt-water mix after you dump the tank.

This unit is shipped either completely assembled or 75% assembled. There is no extra charge for assembly.



Fig. 1 - Attach Bracket



Fig. 2 - Attach 90 Degree Elbow Fig. 3 - Attach Dump Valve



## Porta John® www.Toilets.com



Face Towel Bisperso


Paper Towel Dispenser





Toilet Deodorizer

Recirculating Flush Model SJHDRCF 490



9' Toilet Tissue Dispenser Foarning Hand Wash Dispenser Starter Supplies Included



1.2m x 1.2m x 2.2m